

DUALFRAME 75 Si


Pivot and Reversible Windows



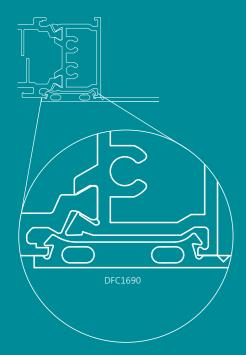
OTHER DUALFRAME Si ENHANCEMENTS

As well as offering the new window variants, we have also made improvements to the Si range as a whole:

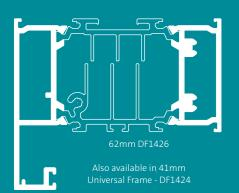
• Extended leg universal frame profiles for greater flexibility in the interface with



• Membrane retainer detail that locates in bead groove on the perimeter of the frame.



• 62mm deep box outer frame or 41mm universal frame for deeper plaster lines

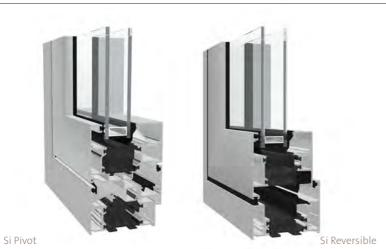


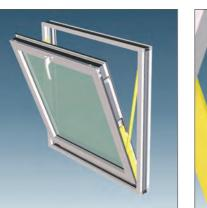






We are pleased to announce the launch of two new additions to our advanced energy efficient Dualframe 75mm Si range. The most versatile window system now has even more features with the introduction of our new Pivot and Reversible variants. These products are complementary to the existing Dualframe 75 Si suite and offer a wide range of different options to you and your client.





Reversible



Pivot



Compatible with the full Dualframe 75 Si suite

Can be used with the existing casement and TBT windows as well as our curtain walling systems.

No additional tooling required

Helps the ease and speed of fabrication, no additional set up costs.

Low U values easily achievable

Low U valves can be achieved with using standard double glazed units reducing costs.

Internal/External glazing frame options

Reduces the need to stock different frames, reducing costs and lead times.

Super insulated profiles without additional fillings

Advanced polyamide thermal break technology for increased thermal efficiency without the additional fabrication cost of filling materials.

Standardisation of hardware and accessories

No need to stock additional hardware as existing hardware, locking system and keeps are utilised.

Option of different opening lights in the same frame

All the different variants of opening lights can be used in the same Dualframe 75mm Si frames.

(A)+ A B E F)

Certified security

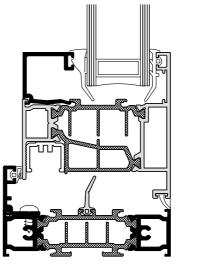
Conforms to the stringent PAS024 and Secured by Design specifications.

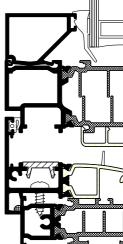
Future proof 2019

Part L 2019 Compliant and standard manufacturing process. No repeat tooling set up and training costs.



BFRC

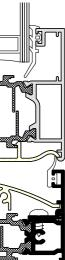




Reversible

Pivot

Please visit www.bfrc.org to check the validity of this licence.



SPECIFICATION

Pivot

- Vent Size Max. 1640mm (H) x 1640mm (W)
- Vent Size Min. 780mm (H) x 780mm (W)
- Fixed lights 5m²
- Glazing Thickness to 50mm
- Vent weight to 90Kg HP and 60Kg VP
- PAS024 and Secured by Design compliant
- A+ Rated WER
- U Value of 1.3 W/m²K with standard DGU

Weather Performance

Horizontal Pivot

Air Permeability Class 4 600Pa Water Tightness Class AE 900Pa Wind Resistance Class A5 2000Pa

Vertical Pivot:

Class 4 600P
Class 8A 450
Class A5 200

Reversible

- Vent Size Min. 495mm (H) x 495mm (W)
- Fixed lights 5m²
- Glazing Thickness to 50mm
- Vent weight to 60Kg
- PAS024 and Secured by Design compliant
- A+ Rated WER
- U Value of 1.4 W/m²K with standard DGU

Weather Performance

Opening Lights:

Air Permeability Water Tightness Wind Resistance Class A5 2000Pa

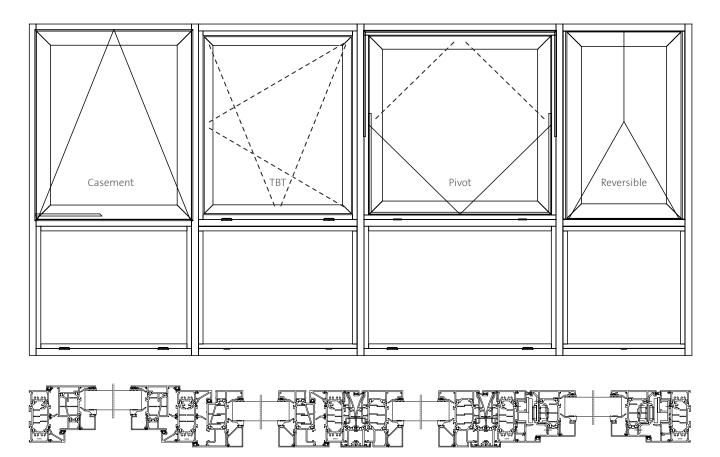
Class 4 600Pa Class 9A 600Pa

Fixed Lights: Air Permeability Water Tightness

Wind Resistance

Class 4 600Pa Class 9A 600Pa Class A5 2000Pa

ONE FRAME ... ENDLESS OPTIONS



Universal frames can be used to create the most complex of screens easily combining casement, TBT, pivot and reversible opening lights, as well as inside and outside glazing.

As with all new product launches, we need images of the products installed. If you have installations that you think might be suitable then please contact our marketing department. If selected, we will engage a professional photographer to take a selection of images and a full set of the images taken will be available to you to use in your own marketing materials - all at no cost to you.



CONTINUOUS IMPROVEMENT: BETTER PERFORMANCE

Our policy is one of continuous development and consequently we reserve the right to vary the products and their performance specification shown in this literature without notice. The images shown in this brochure are for illustration purposes only and must not be relied upon for specification. All products and systems which Sapa supply are supplied subject to Sapa's standard Terms and Conditions of Sale.

© Sapa Building Systems Limited

This brochure is issued subject to the condition that it shall not be reproduced without the consent of Sapa Building Systems Limited in writing.

This brochure reference C5191 062014

Sapa Building Systems Ltd

Severn Drive, Tewkesbury, Gloucestershire. GL20 8SF The Building Centre, 26 Store Street, London. WC1E 7BT Telephone: 01684 853500 Fax: 01684 851850 Email info@sapabuildingsystems.co.uk Website www.sapabuildingsystems.co.uk